

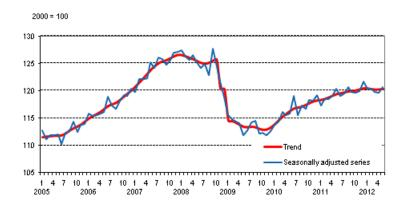
Trend Indicator of Output

2012, May

Output of the national economy grew in May 2012

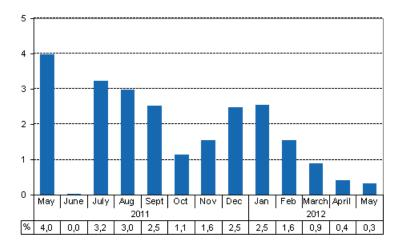
Seasonally adjusted output grew by 0.8 per cent in May from the month before. Adjusted for working days, output went up by 0.3 per cent from the level of the previous year's corresponding month. According to revised data, working-day adjusted output grew in April by 0.4 per cent (previously 0.2 per cent) from April 2011. The revision is caused by the benchmarking of the data to quarterly accounts.

Volume of total output 2005 – 2012, trend and seasonally adjusted series



The series of the Trend Indicator of Output are seasonally adjusted with the Tramo/Seats method. The latest observations of the series adjusted for seasonal and random variation (seasonally adjusted and trend series) become revised with new observations in seasonal adjustment methods. Revisions especially at turning points of economic trends may be significant, which should be taken into consideration when using seasonally adjusted and trend data. Information on seasonal adjustment method: http://www.tilastokeskus.fi/til/tramo seats en.html

Working day adjusted change of total output from previous year's corresponding month, %



Adjusted for working days, primary production is estimated to have grown by seven per cent and secondary production by close on one per cent from May 2011. Services remained on level with the previous year. Secondary production includes manufacturing and construction. Services comprise trade, hotel and restaurant activities, transport and business activities as well as real estate, renting and research services, financial intermediation and insurance, and public services. Primary production refers to agriculture, forestry and fishing.

Contents

Tables	
Appendix tables	
Appendix table 1. Revisions to the data of the Trend Indicator of Output	4

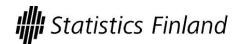
Appendix tables

Appendix table 1. Revisions to the data of the Trend Indicator of Output

Release day	Referens period	Data	March, %	April, %	May, %
	March	Seasonally adjusted ¹⁾	-0,6		
15.5.2012		Adjusted for working days ²⁾	2,4		
	April	Seasonally adjusted ¹⁾	-0,5	-0,3	
6.7.2012		Adjusted for working days ²⁾	1,0	0,2	
	May	Seasonally adjusted ¹⁾	-0,6	-0,0	0,8
8.8.2012		Adjusted for working days ²⁾	0,9	0,4	0,3

¹⁾ Percentage change from previous month

²⁾ Percentage change from twelve months back



Suomen virallinen tilasto Finlands officiella statistik Official Statistics of Finland National Accounts 2012

Inquiries

Veli-Pekka Karvinen 09 1734 2667 Samu Hakala 09 1734 3756

Director in charge:

Ari Tyrkkö

kansantalous.suhdanteet@tilastokeskus.fi

www.stat.fi

Source: Trend Indicator of Output 2012, May, Statistics Finland