

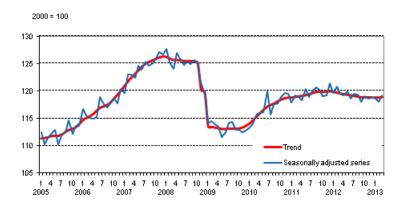
Trend Indicator of Output

2013, March

Output of the national economy decreased year-on-year in March 2013

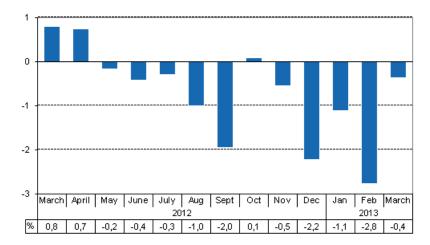
Seasonally adjusted output grew by 1.0 per cent in March from the month before. Adjusted for working days, output fell by 0.4 per cent from the level of the previous year's corresponding month. March 2013 had two working days less than the corresponding month of the previous year. According to revised data, working-day adjusted output fell in February by 2.8 per cent (previously -2.9 per cent) from February 2012.

Volume of total output 2005 – 2012, trend and seasonally adjusted series



The series of the Trend Indicator of Output are seasonally adjusted with the Tramo/Seats method. The latest observations of the series adjusted for seasonal and random variation (seasonally adjusted and trend series) become revised with new observations in seasonal adjustment methods. Revisions especially at turning points of economic trends may be significant, which should be taken into consideration when using seasonally adjusted and trend data. Information on seasonal adjustment method: http://www.tilastokeskus.fi/til/tramo seats en.html

Working day adjusted change of total output from previous year's corresponding month, %



Secondary production decreased by one per cent from one year ago. Services increased by one per cent and primary production by two per cent compared to March 2012.

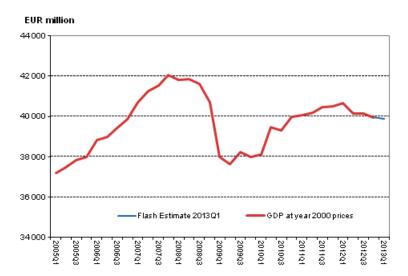
Secondary production includes manufacturing and construction. Services comprise trade, hotel and restaurant activities, transport and business activities, as well as real estate, renting and research services, financial intermediation and insurance, and public services. Primary production refers to agriculture, hunting, forestry and fishing.

Estimated development of GDP and employment in the first quarter of 2013

Seasonally adjusted GDP is estimated to have fallen by 0.1 per cent from the previous quarter. According to the series adjusted for working days, GDP was 2.0 per cent down on the corresponding quarter of the year before. It is estimated that the number of the employed has contracted by 1.0 per cent and hours worked fallen by 3.1 per cent from the first quarter of 2012.

The data are based on preliminary data of the Trend Indicator of Output. The next <u>quarterly national</u> <u>accounts</u> with more detailed data will be published on 5 June 2013.

Flash estimate, seasonally adjusted, at reference year 2000 prices



Intermediate consumption, as well as taxes and subsidies on products, are not estimated in the compilation of the quarterly flash estimate, but quarterly GDP is carried forward with a change based on the data of the Trend Indicator of Output.

Contents

Revisions in these statistics......5

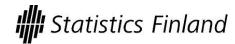
Revisions in these statistics

Revision of annual volume change, %

		2012 M01	2012 M02	2012 M03	2012 M04	2012 M05	2012 M06	2012 M07	2012 M08	2012 M09	2012 M10	2012 M11	2012 M12	2013 M01	2013 M02
Seasonally adjusted month-on-month change, %	1. release	-0,7	0,7	-0,6	-0,3	0,7	-1,3	0,4	0,1	-0,5	0,5	-0,4	0,1	-0,7	-0,7
	Previous release	-1,5	0,9	-0,7	-0,4	0,5	-1,1	0,8	-0,2	-1,0	0,9	-0,4	0,0	-0,0	-0,7
	Latest release	-1,4	0,9	-1,0	-0,2	0,5	-1,0	0,7	-0,2	-1,0	0,9	-0,4	0,1	0,1	-0,7
	Revision, %-points (latest minus first)	-0,7	0,2	-0,4	0,1	-0,2	0,3	0,3	-0,3	-0,5	0,4	0,0	0,0	0,8	0,0
Working day adjusted year-on-year change, %	1. release	4,1	3,5	2,4	0,2	0,5	-0,7	0,3	-0,6	-1,0	-0,7	-1,2	-2,3	-2,3	-2,9
	Previous release	1,4	1,4	0,9	0,7	-0,1	-0,4	-0,3	-1,1	-1,9	0,1	-0,5	-2,2	-1,2	-2,9
	Latest release	1,5	1,5	0,8	0,7	-0,2	-0,4	-0,3	-1,0	-1,9	0,1	-0,5	-2,2	-1,1	-2,8
	Revision, %-points (latest minus first)	-2,6	-2,0	-1,6	0,5	-0,7	0,3	-0,6	-0,4	-0,9	0,8	0,7	0,1	1,2	0,1

Average revision starting from 2010QM01, %-points

	Average revision (absolute values)	Average revision
Seasonally adjusted month-on-month change	0,6	-0,0
Working day adjusted year-on-year change	0,8	-0,6



Suomen virallinen tilasto Finlands officiella statistik Official Statistics of Finland National Accounts 2013

Inquiries

Veli-Pekka Karvinen 09 1734 2667 Samu Hakala 09 1734 3756

Director in charge: Leena Storgårds kansantalous.suhdanteet@tilastokeskus.fi

www.stat.fi

Source: Trend Indicator of Output 2013, March, Statistics Finland