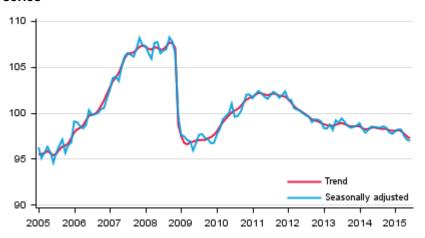
Trend Indicator of Output

2015, June

Output of the national economy slightly lower in June than in the previous month

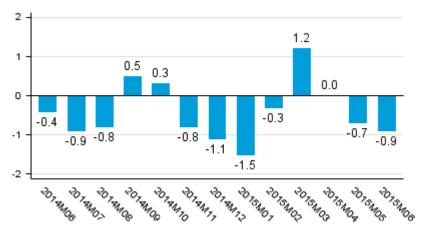
Seasonally adjusted output fell by 0.1 per cent in June from the month before. Adjusted for working days, output fell by 0.9 per cent from June 2014. According to revised data, working-day adjusted output decreased in May by 0.7 per cent (previously -1.2 per cent) from May 2014.



Volume of total output 2005 to 2015, trend and seasonally adjusted series

The series of the Trend Indicator of Output are seasonally adjusted with the Tramo/Seats method. The latest observations of the series adjusted for seasonal and random variation (seasonally adjusted and trend series) become revised with new observations in seasonal adjustment methods. Revisions especially at turning points of economic trends may be significant, which should be taken into consideration when using seasonally adjusted and trend data.

Working day adjusted change of total output from previous year's corresponding month, %



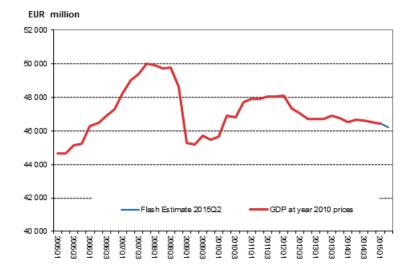
Working day adjusted primary production grew by six per cent. Secondary production contracted by one per cent and services by good two per cent from June 2014.

Primary production refers to agriculture, hunting, forestry and fishing. Secondary production includes manufacturing and construction. Services comprise trade, hotel and restaurant activities, transport and business activities, as well as real estate, renting and research services, financial intermediation and insurance, and public services.

Estimated development of GDP and employment in the second quarter of 2015

Seasonally adjusted GDP is estimated to have fallen by 0.4 per cent from the previous quarter. According to the series adjusted for working days, GDP was 1.0 per cent down on the corresponding quarter of the year before. It is estimated that the number of the employed has contracted by 1.3 per cent from the second quarter of 2014. The number of hours worked was 0.3 per cent higher than in the same quarter of one year ago.

The data are based on preliminary data of the Trend Indicator of Output. The next <u>quarterly national</u> <u>accounts</u> with more detailed data will be published on 4 September 2015.



Flash estimate, seasonally adjusted, at reference year 2010 prices

Intermediate consumption, as well as taxes and subsidies on products are not estimated in the compilation of the quarterly flash estimate, but quarterly GDP is carried forward with a change based on the data of the Trend Indicator of Output.

Contents

Revisions in these statistics

Revision of annual volume change, %

| | | 2014M10 | 2014M11 | 2014M12 | 2015M01 | 2015M02 | 2015M03 | 2015M04 | 2015M05 |
|---|--|---------|---------|---------|---------|---------|---------|---------|---------|
| Seasonally adjusted month-on-month change, % | 1. release | -0,2 | -0,5 | -1,4 | 1,5 | -0,7 | 0,0 | -1,1 | -0,5 |
| | Previous release | -0,1 | -0,5 | -0,2 | 0,3 | 0,2 | -0,1 | -0,8 | -0,5 |
| | Latest release | -0,1 | -0,5 | -0,2 | 0,3 | 0,2 | -0,0 | -0,7 | -0,5 |
| | Revision, %-points (latest minus first) | 0,1 | 0,0 | 1,2 | -1,2 | 0,9 | 0,0 | 0,4 | 0,0 |
| Working day adjusted year-on-year change, % | 1. release | 0,8 | 0,9 | -1,2 | 0,7 | -0,5 | 1,4 | -1,2 | -1,2 |
| | Previous release | 0,3 | -0,8 | -1,1 | -1,5 | -0,2 | 1,2 | -0,2 | -1,2 |
| | Latest release | 0,3 | -0,8 | -1,1 | -1,5 | -0,3 | 1,2 | -0,0 | -0,7 |
| | Revision, %-points (latest minus first) | -0,5 | -1,7 | 0,1 | -2,2 | 0,2 | -0,2 | 1,2 | 0,5 |

Average revision starting from 2014M05, %-points

| | Average revision (absolute values) | Average revision |
|---|------------------------------------|------------------|
| Seasonally adjusted month-on-month change | 0,5 | 0,2 |
| Working day adjusted year-on-year change | 0,8 | -0,2 |



Suomen virallinen tilasto Finlands officiella statistik Official Statistics of Finland

National Accounts 2015

Inquiries

Veli-Pekka Karvinen029 551 2667Ida Peltonen029 551 3334Director in charge:Ville Vertanen

kansantalous.suhdanteet@tilastokeskus.fi www.stat.fi Source: Trend Indicator of Output 2015 June, Statistics Finland

Communication and Information Services, Statistics Finland tel. +358 29 551 2220 www.stat.fi

ISSN 1796-0479 = Official Statistics of Finland ISSN 1798-5439 (pdf)

Publication orders, Edita Publishing Oy tel. +358 20 450 05 www.editapublishing.fi